Dupuytren's Contracture

This leaflet can be made available in alternative languages / formats on request.

如有需要,本传单可提供其他语言/版式 此單張的其他語言/格式版本可按要求提供

Na żądanie ta ulotka może zostać udostępniona w innych językach/formatach.

Therapist: _

Author: Physiotherapist Department: Plastics Hand Therapy Team Document Number: STHK1416 Version: 001 Review Date: 01 / 05 / 2023

Whiston Hospital Warrington Road, Prescot, Merseyside, L35 5DR Telephone: 0151 430 1237



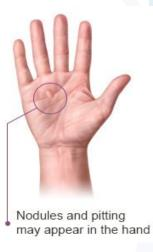
Presentation of Dupuytren's

Dupuytren's contracture is a condition that can limit hand function over time. When the tissue under the skin thickens and forms a rope-like cord in the palm, it's known as Dupuytren's contracture.

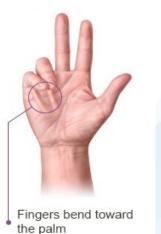
As the scar-like tissue develops under the skin, over time the cord can tighten and pull the finger toward the palm, preventing fingers from straightening.

Dupuytren's contracture can progress quickly or develop over a period of years.

Following interventions from your surgeon, patients will require a thermoplastic splint and hand exercise program from their therapist.







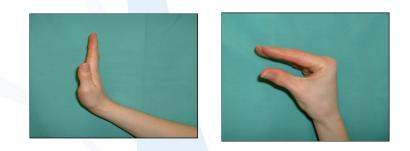
Splint

Your splint is to be worn at night-time, unless otherwise specified by your therapist.



Exercises

1. Start with your fingers straight. Then, keeping them straight, bend at the knuckles to form a right angle and straighten again.



2. Start with your fingers straight, hook your fingertips towards your palm. Keep your knuckles straight.



3. Start with your fingers straight, make a fist.



Repeat all exercises 10 times, 4 times a day